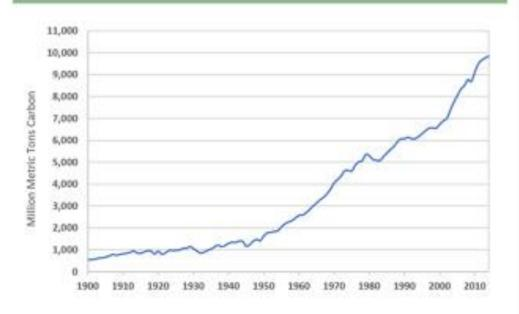
Glaring Emissions:

Ignoring Population Growth as Our Planet Sizzles

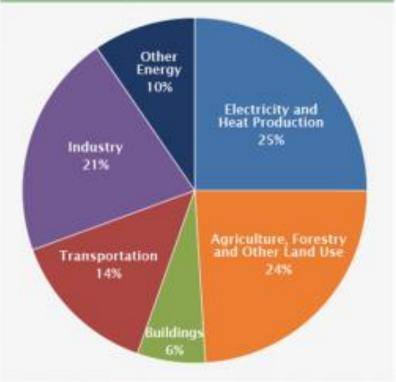




Global Carbon Emissions from Fossil Fuels, 1900-2014



Global Greenhouse Gas Emissions by Economic Sector

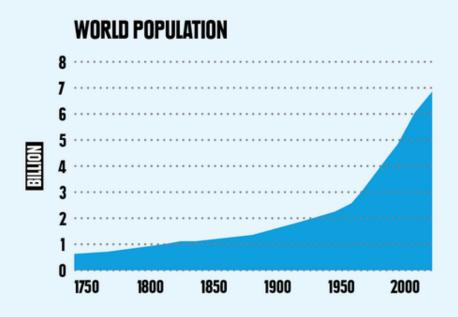


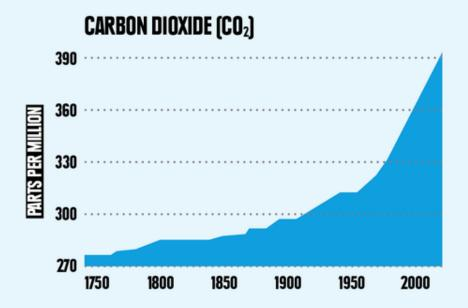
Source: Boden, T.A., Marland, G., and Andres, R.J. (2017). Global, Regional, and National Fossil-Fuel CO2Emissions.

Source: IPCC 2014



POPULATION AND CO₂ EMISSIONS, 1750-2015

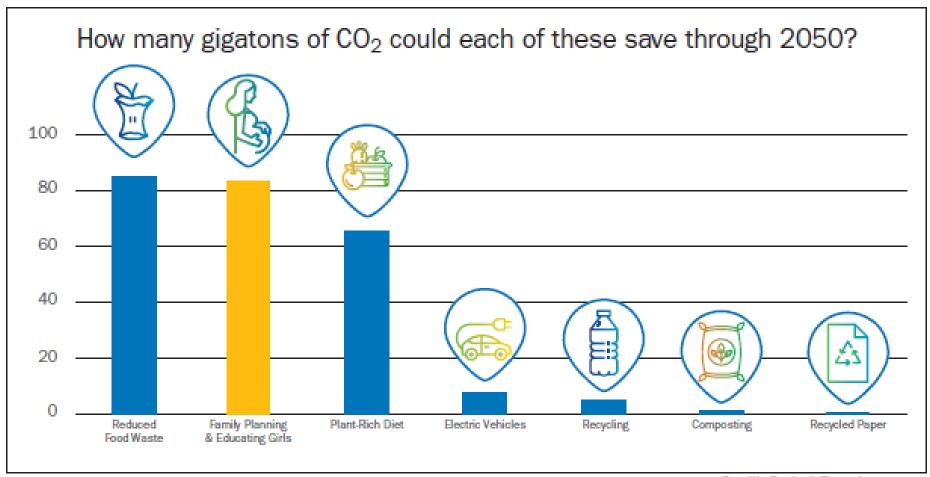






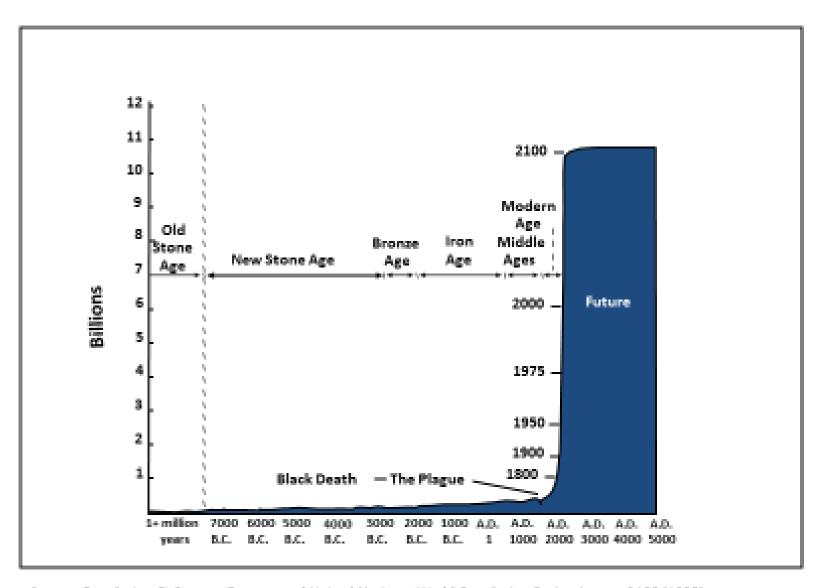
Source: United Nations, 2017

The Best Kept Climate Change Secret



Credit: Project Drawdown

World Population Growth Through History



Source: Population Reference Bureau; and United Nations, World Population Projections to 2100 (1998).



The modern plague of overpopulation is soluble by means we have discovered and with resources we possess.

What is lacking is not sufficient knowledge of the solution but universal consciousness of the gravity of the problem and education of the billions who are its victims.



Dr. Leticia Adelaide Appiah Executive Director, National Population Council, Ghana


Over population is an undesirable condition where numbers of existing human population exceed the carrying capacity of the earth.





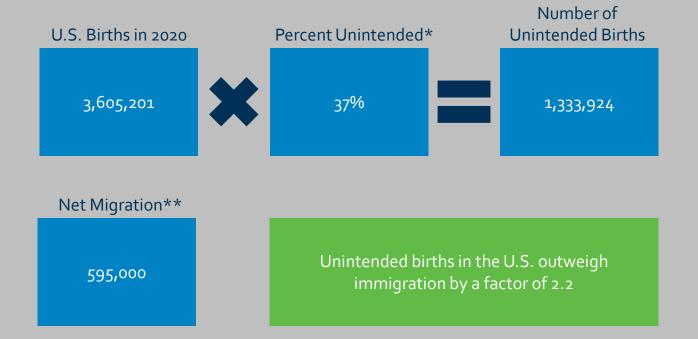
Climate Change = Climate Chaos





Who is Responsible for Higher Greenhouse Gas Emissions?






^{*} CDC, 2012

^{** 2019;} immigration data for 2020 isn't yet available



Typical number of pregnancies for 10,000 American women for one year:

•	No Method	•	8,500
:	Male Condoms Pills Pills + Condoms	:	1,800 900 170
:	Implants	:	5 20
•	Tubal ligation (female sterilization) Vasectomy (male sterilization)	:	50 15

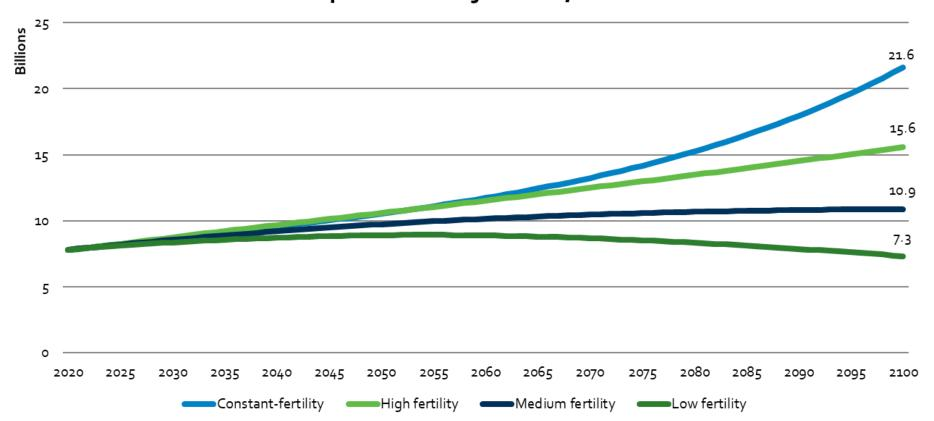


MALE BIRTH CONTROL

FAST, CHEAP AND AFFECTIVE!!

(Side effects include: soreness upon standing, trouble passing urine, pain during intercourse, stiff walking, redness, erectial discomfort, unpleasant tingling, trauma, numbness, and loss of sanity)

World Population Projections, 2020-2100



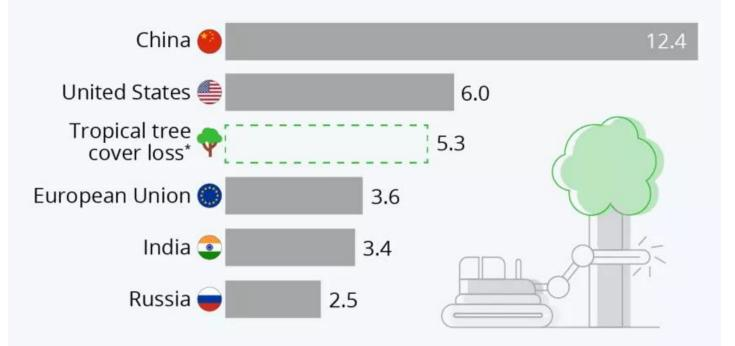
If Africa's tropical regions were a country, it would be the second largest emitter of CO2 in the world



Source: Nature Communications

The Huge Carbon Footprint of Tropical Deforestation

Estimated annual CO₂ equivalent emissions (in Gt/year)



* Gross emissions from deforestation and other disturbances. Country data (2018) excludes the effects of land-use change and forestry. Tree cover figure is the average from 2001 to 2019. Sources: World Resources Institute, Global Forest Watch










Mohammed Umar's first wife, Mainuna Shuaibu, left, who married the impoverished bricklayer when she was 14, and Maryam Adam, who became his second wife when she was 15, and two of their children at their home in Kano, Nigeria.



Projected population increase from 2019-2100 in the 10 most climate change-threatened countries



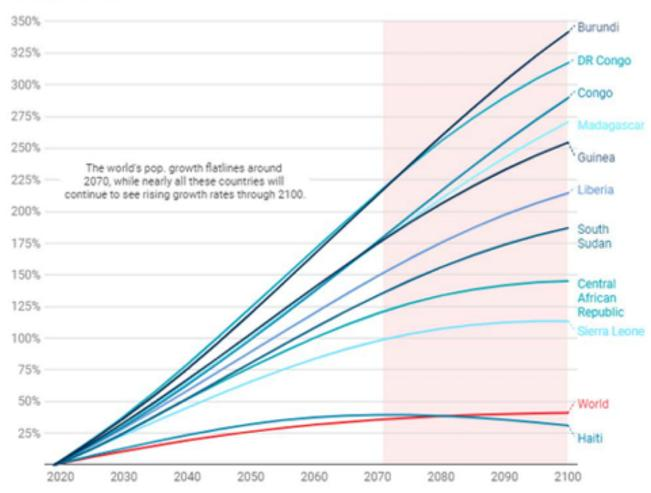
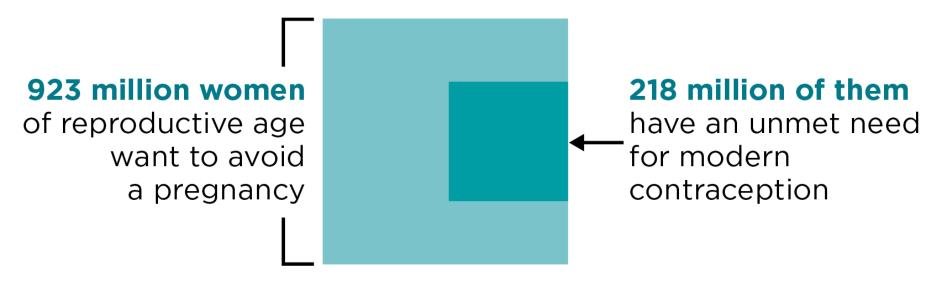


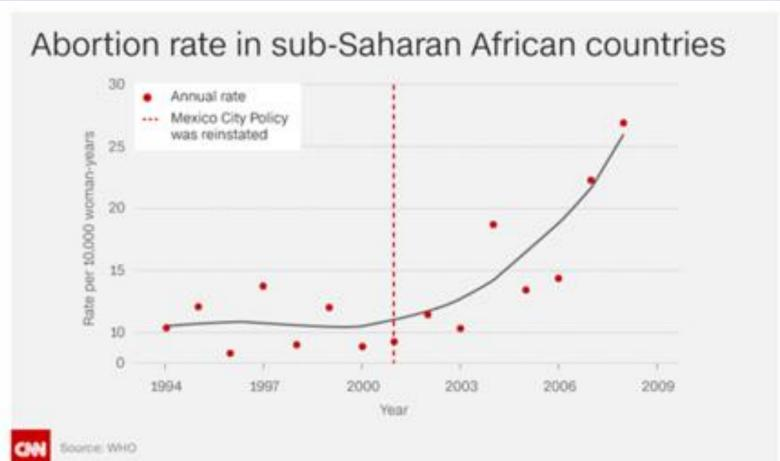
Chart: Elijah Wolfson for TIME - Get the data - Created with Datawrapper

Expanded services are needed to fulfill unmet needs in LMICs



guttmacher.org

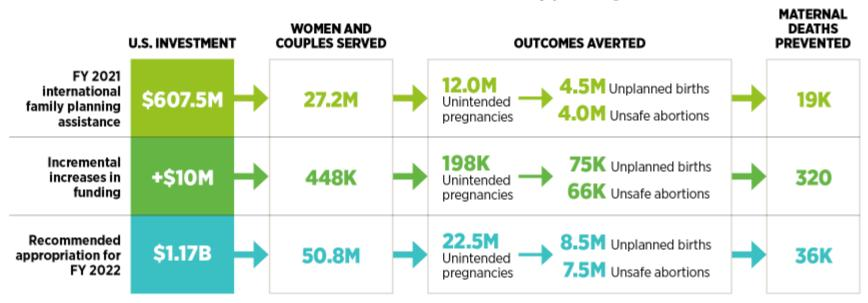
IMPACT OF GLOBAL GAG RULE







Unintended pregnancies and maternal deaths averted by current and increased U.S. investment in international family planning




Notes: Impacts estimated using 2019 and 2020 data. M=million. K=thousand. B=billion.

guttmacher.org



How Many People Can the Earth Support?



2 Billion of US



40 Billion if We All Lived Like This



